Checking the Status of Your Exam

IMPORTANT: If you do not click "submit" in the exam section before the timer expires, your exam will be automatically submitted. Only fully submitted or completed exams will appear in the "Exam History" section. If an exam was not submitted, it will not be included in your "Exam History" list.

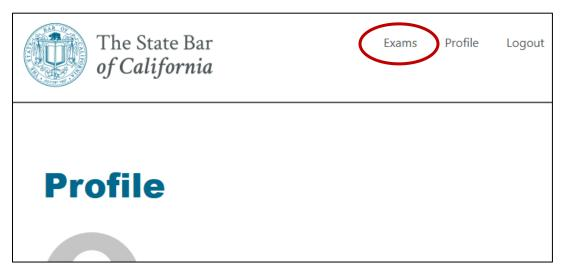
To begin check your exam submittal status in the Meazure Learning Platform, follow the steps below:

- 1. Log in to your candidate portal.
 - Navigate to the Meazure Learning login page: https://cabar.ysasecure.com/login
 - o Enter your login credentials (file # and password).
 - o Click the **Login** button to access your account.




2. Navigating to the Exams Page

o Once logged in, locate and click the **Exams** tab in the upper right corner of the page.



3. Access Exam History

Click on the History section within the Exams page.



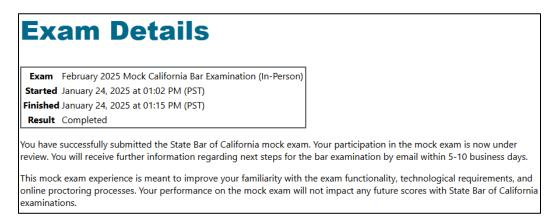
4. View Exam Details

- Locate the specific exam you wish to check.
- o Click on **Details** next to the corresponding exam entry.



5. Review Exam Status

After clicking **Details**, the status of your exam will be displayed, indicating whether it was successfully submitted and any relevant information about your exam session.



By following these steps, you can efficiently navigate the Meazure Learning Platform and ensure a smooth testing experience.

Need Assistance?

Please contact Meazure Learning with any questions related to your exam or using the platform.

- Real-Time Chat
- <u>Ticket Support (for non-urgent matters)</u>
- Phone: 1-855-772-8678, Option 1

Need More Information?

- February 2025 California Bar Exam Information
- February 2025 California Bar Exam Notices
- February 2025 California Bar Exam Policies and Prohibited Items Bulletin
- February 2025 California Bar Exam Withdrawals
- ProctorU (Meazure Learning) Test-Taker Support Library
- ProctorU (Meazure Learning) Support Information